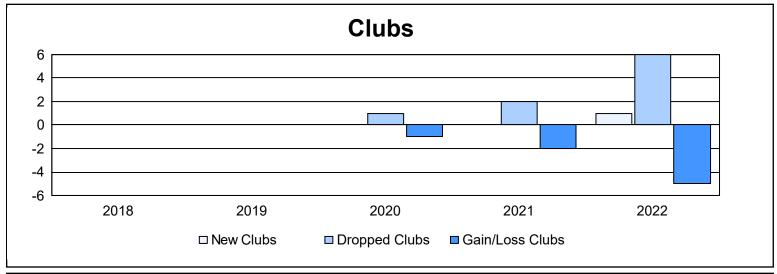
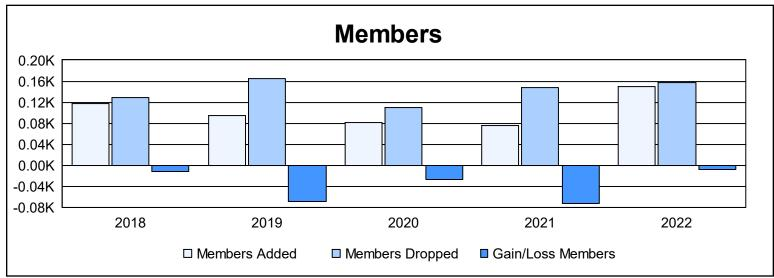
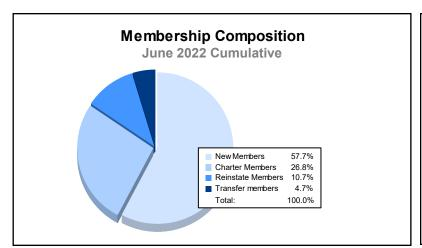
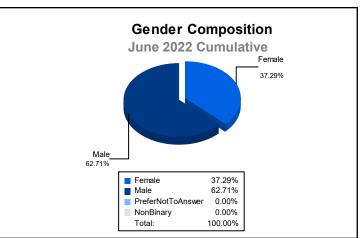
District 6 NE As of June 2022 Cumulative

Year	New Clubs	Dropped Clubs	Gain/ Loss Clubs	New Members	Charter Members	Reinstate Members	Transfer Members	Total Member Added	Total Members Dropped	Gain/ Loss Members
2017-2018	0	0	0	100	0	14	3	117	128	-11
2018-2019	0	0	0	80	1	14	0	95	164	-69
2019-2020	0	1	-1	75	0	5	2	82	110	-28
2020-2021	0	2	-2	62	0	11	3	76	148	-72
2021-2022	1	6	-5	86	40	16	7	149	158	-9
Average	0	2	-2	81	8	12	3	104	142	-38









MBR0065 Page 2 of 2 4/10/2023 8:12:15AM